# Spectrum Handoff for Cognitive Radio Networks: Reactive-Sensing or Proactive-Sensing?

Li-Chun Wang<sup>\*</sup> and Chung-Wei Wang<sup>\*</sup> <sup>\*</sup> National Chiao Tung University, Taiwan <sup>\*</sup>Email : lichun@cc.nctu.edu.tw and hyper.cm91g@nctu.edu.tw

Abstract—In this paper, we will investigate the spectrum handoff schemes for the cognitive radio networks. Spectrum handoff occurs when the primary users appear and the secondary users are using this particular primary user's licensed channel. We compare two major types of spectrum handoff schemes. One is the reactive-sensing spectrum handoff, where the target channel for spectrum handoff is selected or sensed only after the spectrum handoff request is made. The other one is the proactive-sensing spectrum handoff, for which the target channel is predetermined. The advantage of the reactive spectrum handoff is the accuracy of the selected target channel, but pay the cost of sensing time. By contrast, the proactive spectrum handoff avoid the sensing time, but the pre-determined target channel may not be available. We will provide a Preemptive Resume Priority M/G/1 queueing network model to analyze in which condition that the reactive- or proactive-sensing spectrum handoff should be used dependent of sensing time.

Index Terms—Cognitive Radio; Spectrum Handoff; Spectrum Mobility; Transmission Latency; Preemptive Priority; Preemption, queueing Theory

#### I. INTRODUCTION

Cognitive radio (CR) can improve spectrum efficiency by allowing secondary users to temporarily access primary users' unused licensed spectrum [1]–[3]. Cognitive radio (CR) system requires four important functionalities [4]: (1) spectrum sensing (detecting unused spectrum); (2) spectrum management (selecting the best channel); (3) spectrum sharing (coordinating the channel access among multiple users) [5]; and (4) spectrum mobility (switching to other available channel when a licensed user appears).

In this paper, we focus on the spectrum mobility (or called spectrum handoff) issue, which is discussed less often in the literature than other spectrum issues of CR networks. Spectrum handoff occurs when the highpriority primary user appear at its licensed channel and find that the channel is occupied by secondary users [6]. In this case, secondary users are forced to vacate the occupied licensed spectrum. Spectrum handoff procedures aim to help secondary users find suitable target channels to resume the unfinished transmission. In general, according to the target channel selection methods, spectrum handoff mechanisms can be categorized into: (1) proactive-sensing spectrum handoff; and (2) reactivesensing spectrum handoff.

- For the proactive-sensing spectrum handoff, secondary users make the target channels for spectrum handoff ready *before* its transmission. In this case, secondary users periodically observe all channels to obtain the channel usage statistics, and determine the candidate set of target channels for spectrum handoff according to the long-term observation outcomes [7], [8].
- For the reactive-sensing spectrum handoff, the target channels are searched by the on-demand manner. In this case, the instantaneous outcomes from wideband sensing will be used to determine the target channel selection for spectrum handoff [9]–[12].

Although many spectrum handoff schemes are proposed, the analytical model for characterizing these algorithms is not seen too much yet.

In this paper, we focus on developing an analytical model for the *spectrum handoff* in CR networks. The main contribution of this paper is to propose a preemptive resume priority (PRP) M/G/1 queueing network model to characterize the spectrum usage behaviors between primary and secondary users in CR networks. Based on this model, We can compare two major types of spectrum handoff schemes. Furthermore, we can also analyze in which condition that the reactive- or proactivesensing spectrum handoff should be used dependent of sensing time.

The rest of this paper is organized as follows. Section II reviews the related literature about the spectrum usage models. In Section III, we introduce the basic operations of spectrum handoff protocols. Next, we propose a PRP M/G/1 queueing network to evaluate the latency performance in Section IV. Finally, we give our concluding remarks in V.

This work was supported in part by the MoE ATU Plan, and the National Science Council, Taiwan, under the contracts NSC 97-2221-E-009-099-MY3 and NSC 96-2628-E-009-004-MY3.

#### II. Related Work

The concept of spectrum handoff in CR networks is different from the traditional handoff mechanisms in wireless networks. In spectrum handoff, two types of users with different priorities are considered. The high-priority users have the right to interrupt the transmission of the low-priority users and ask them to leave the channel even though the signal strength of the low-priority user is still acceptable. In the traditional handoff, all users have the same priorities and the decision of changing channels are made mainly due to the deterioration of the current channel signal quality.

Basically, the modeling for spectrum handoff in the current literature can be categorized into four methods. Their advantages and disadvantages are discussed as follows.

#### A. Independent Channel Access Probability Model

In [13], [14], authors assumed the access probability of primary users in each slot is independent. Based on this simplification, the distributions of both busy and idle periods are exponentially-distributed. Hence, the complex probability model for channel usage in CR networks can be simplified due to the memoryless property of exponential distribution. However, this analytical approach cannot extend to the general traffic patterns.

#### B. Two-Dimensional Markov Chain

The authors in [15]–[19] used the two-dimensional Markov chain to analyze the performance measure of CR networks such as the blocking and the forced termination probabilities. In their models, each state corresponds the total numbers of primary users and secondary users in CR system. That is, in each state, we cannot distinguish which specific channels are used by users. Hence, their models are usually quite difficult to analyze the delay performance of secondary users for the proactive-sensing based spectrum handoff. Further, the overhead of the spectrum sensing was also not considered.

#### C. Markov Decision Process

In [20], [21], the frameworks of Markov decision process were proposed to select the target channel to maximize throughput of secondary users. They assumed the traffic statistics of the primary network are such that the channel occupancy follows a discrete-time Markov process. Then, based on the decision-theoretic approach, secondary users can adaptively select the best target channel. However, this approach ignore the effect of secondary users' traffic load. In fact, the past and future decisions of secondary users will affect the secondary users' traffic load on each channel and thus also affect the statistics of channel occupancy.

#### D. PRP M/G/1 queueing Model

In [22]–[25], authors used PRP M/G/1 queueing model to characterize the spectrum usage behaviors. In [22], authors assumed primary users have not the preemptive priority. Next, in [23], [24], the secondary user is forced to stay on the current to resume its transmission when it is interrupted. Finally, although [25] allowed that secondary user can change its operating channel when it is interrupted, it does not consider the traffic load of interrupted users which come from other channels on each channel. Hence, this model cannot handle the interaction between different channels.

# III. Spectrum Handoff Procedure

Spectrum handoff occurs when the primary customers appear in the channel occupied by the secondary customers. In this situation, the secondary customer shall immediately handoff (transit) from the *current channel* to the *target channel*.

# A. Spectrum Handoff Mechanism for CR Networks

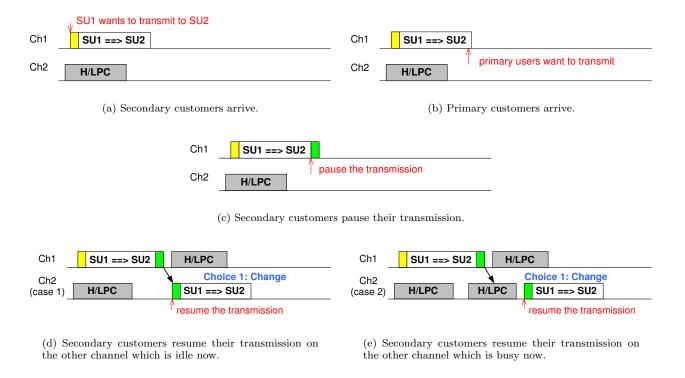
The spectrum handoff mechanism has been discussed in many literature [26]–[28]. They consist of five key steps as follows.

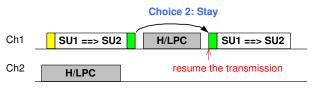
- 1) Firstly, we assume the secondary users SU1 and SU2 communicate on the channel Ch1 as shown in Fig. 1(a).
- Furthermore, when primary users appear on Ch1, SU1 can detect this appearance event and prepare to perform spectrum handoff procedure as shown in Fig. 1(b).
- 3) Next, SU1 *pauses* its current communication within a predefined duration as shown in Fig. 1(c). Furthermore, it must also notify SU2 of the interruption event before another predefined time interval.
- Then, SU1 and SU2 can *resume* its transmission on the selected target channel as as shown in Figs. 1(d)-(f).
- 5) Finally, because a frame may be interrupted many times during its transmission duration, the similar spectrum handoff procedure may be performed many times.

Note that the target channel can be selected by different target channel selection methods for spectrum handoff as discussed in Section I. The different selection will lead to different handoff delays.

# B. Handoff Delay for Spectrum Handoffs

The handoff delay of the interrupted customer is dominated by the selected target channel. In this paper, handoff delay is defined as the duration from the instant of pausing frame transmission until the instant of resuming the transmission. Figure 1 shows the handoff delay for





(f) Secondary customers resume their transmission on the current channel.

Fig. 1. An example of target channel selection under a two-channel system. The notations "H/LPC" represents the occupation duration resulted from primary and secondary users.

different selections of target channel under a two-channel system. In general, when SU1 is interrupted by primary users, it will change its operating channel to the other channels, like Ch2. Hence, the remaining frame of SU1 will be a newly arriving secondary customer of Ch2. In this situation, there are two possible cases. In case 1, if the target channel Ch2 is idle, SU1 can immediately start transmitting its data frame as shown in Fig. 1(d). However, in case 2, if Ch2 is busy, SU1 needs to wait until all the other secondary users waiting for Ch2 in queue have been served as shown in Fig. 1(e). On the other hand, when choosing the target channel, the current channel (Ch1) can be also one of candidates as shown in Fig. 1(f). Hence, the remaining transmission of SU1 will be a newly arriving secondary customer of Ch1. In this situation, SU1 can continue accessing the channel only after the primary users finish the transmission because it is in the head of low-priority queue. Note that the similar procedure will be applied if this secondary customer is interrupted again on the selected target channel.

# IV. PRP M/G/1 queueing Network and Analysis Results

# A. PRP M/G/1 queueing Network

In this paper, we use PRP M/G/1 queueing network which is proposed in [29], [30] to analyze in which condition that the reactive- or proactive-sensing spectrum handoff should be used dependent of sensing time. Some important properties for the PRP M/G/1 queueing network model are listed below:

- Primary customers have the preemptive priority to interrupt the transmission of secondary customers.
- The interrupted secondary customer is designed to resume the unfinished transmission, instead of re-transmitting the whole data frame.

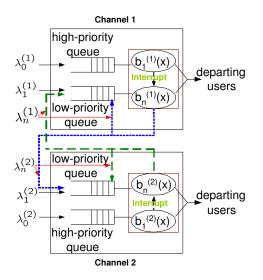


Fig. 2. The PRP M/G/1 queueing network for two-channel system where  $n \geq 1.$ 

• The interrupted secondary customer's target channel can be different from its current operating channel, which is a key difference to the traditional PRP M/G/1 queueing theory [31].

Figure 2 shows the an example of the PRP M/G/1 queueing network with two channels, in which primary customers are put into the high-priority queue, and secondary customers are put into the low-priority queue. When secondary customers are interrupted by primary customers, they can stay on the current channel or change their operating channels to another channel. First, in the change case, the unfinished data will be put into the tail of the low-priority queue of another channel. Second, the unfinished data can also be inserted into the head of the low-priority queue of the current channel when the stay case occurs. In both case, the unfinished transmission can be resumed when the channel becomes idle.

In this model, one of key parameters is the effective transmission time. It is the transmission duration from the time instant that frame is transmitted or resumed until the time instant that the interruption event occurs. For example, if a secondary customer finishes its frame transmission without any interruption, the effective transmission time is its whole frame length. On the other hand, a secondary customer can successfully transmit only partial frame to the corresponding receiver when it is interrupted by primary customers. In this case, the effective transmission time is the transmission duration of this partial frame.

# B. Relationship between Spectrum Handoff Procedure and PRP M/G/1 queueing Network

The proposed PRP M/G/1 queueing network can modeled the five key steps of spectrum handoff mechanism as discussed in Section III-A. They are summarized as follows.

- 1) Secondary customer arrival event as shown in Fig. 1(a): The arrivals of secondary customers whose default channel is channel k are modeled by the Poisson processes with mean rates  $\lambda_s^{(k)}$ . Furthermore, their service time distributions are denoted by  $b_s^{(k)}(x)$  with mean  $\mathbf{E}[X_s^{(k)}]$ .
- 2) Primary customer arrival event as shown in Fig. 1(b): The arrivals of primary customers whose default channel is channel k are modeled by the Poisson processes with mean rates  $\lambda_0^{(k)}$ . Furthermore, their service time distributions are denoted by  $b_0^{(k)}(x)$  with mean  $\mathbf{E}[X_0^{(k)}]$ .
- 3) Interruption event as shown in Fig. 1(c): In the proposed queueing network model, primary customers have the preemptive priority and thus can interrupt the transmission of secondary users. Hence, secondary customers must pause their transmission when primary customers appear.
- 4) Resumption on target channel as shown in Figs. 1(d)-(f): Secondary frame must be resumed on the selected target channel. This model can handle different results of target channel selection through different feedback paths. For example, in Fig. 2(f), when secondary customer selects to stay on the current channel, it will be inserted into the head of the low-priority queue of the current channel through the feedback path.
- 5) Multiple handoff event: The interrupted secondary frame will resume its transmission on the target channel. Hence, this unfinished frame will be the newly arriving secondary customer. For channel k, the arrival rate of the secondary customers with i-1interruptions  $(i \ge 1)$  is denoted by  $\lambda_i^{(k)}$ . Furthermore, its effective transmission time is denoted by  $b_i^{(k)}(x)$  with mean  $\mathbf{E}[X_i^{(k)}]$ .

#### C. Analysis Results of Transmission Latency

The closed-form expressions of transmission latency for reactive- and proactive-sensing spectrum handoff have been derived in [30] and [29], respectively. Now, we consider a two-channel system as shown in Fig. 2. We assume that each channel has the identical traffic patterns. Hence, the notation (k) in all system parameters can be dropped. Let  $\mu_s = 1/\mathbf{E}[X_s]$ . Then, the transmission latency for reactive-sensing spectrum handoff can be expressed as follow:

$$\mathbf{E}[L_{reactive}] = \mathbf{E}[X_s] + \frac{\lambda_0 \left[ t_p \mu_s + (\mathbf{E}[X_0])^2 \lambda_0 \mu_s + \mathbf{E}[X_0] (\lambda_s - t_p \lambda_0 \mu_s) \right]}{(1 - \lambda_0 \mathbf{E}[X_0]) (\mu_s)^2} ,$$
(1)

where  $t_p$  is the processing time which is the sum of channel switch time  $(t_s)$  plus channel sensing time  $(t_f)$ .

On the other hand, we have proved that there exist only two predetermined target channels sequence to minimize the handoff latency when we select the channel with *the shortest handoff delay* to be the target channel at each spectrum handoff. The first one is the always-stay case where the interrupted customer will always stay on its default channel until its packet is transmitted completely. In this case, the average transmission latency can be expressed as follows:

$$\mathbf{E}[L_{stay}] = \mathbf{E}[X_s] + \lambda_0 \mathbf{E}[X_s] \frac{\mathbf{E}[X_0]}{1 - \lambda_0 \mathbf{E}[X_0]} \quad . \tag{2}$$

Furthermore, the second one is the always-change case where the target channels will alternately switch between two channels. In this case, the average transmission latency can be expressed as follows:

$$\mathbf{E}[L_{change}] = \mathbf{E}[X_s] + \mathbf{E}[N](\frac{\lambda_0(\mathbf{E}[(X_0)])^2 + \frac{\lambda_s}{(\lambda_0 + \mu_s)\mu_s} + \frac{\rho_0^2}{1 - \rho_0}\mathbf{E}[X_0]}{1 - \rho_0 - \rho_s} + t_s) ,$$
(3)

where  $t_s$  is the channel switch time,  $\rho_0 = \lambda_0 \mathbf{E}[X_0]$ , and  $\rho_s = \lambda_s \mathbf{E}[X_s]$ . Hence, in the proactive-sensing spectrum handoff scheme, the optimal transmission latency can be expressed as follows

$$L_{proactive} = \min\{\mathbf{E}[L_{stay}], \mathbf{E}[L_{change}]\} \quad . \tag{4}$$

## D. Numerical Results

Figure 3 shows the transmission latency in the alwaysstay and the always-change cases. Based on (4), our proposed greedy selection can intelligently operate on the best target channel with the lowest transmission latency. With a lower value of  $\lambda_0$ , the interrupted customer prefers to change the operating channel. By contrast,  $\lambda_0$  is large, the interrupted customer prefers the always-stay strategy. This phenomenon can be also interpreted by the renewal theory as follows [32]: As  $\lambda_0$  increases, the busy period increases. Thus, it is more likely that the randomly interrupted secondary customer will see a longer busy period. Hence, in this case, the interrupted customer prefers staying on the original channel.

Fig. 4 compares the transmission latency of spectrum handoff with reactive- and proactive-sensing spectrum handoff schemes. When the sensing time  $(t_f)$  for spectrum handoff is zero, the reactive-sensing spectrum handoff scheme has the shortest transmission latency. However, the transmission latency increases as sensing time increases. For example, when  $t_f = 0.7$ , the transmission latency with reactive-sensing spectrum handoff scheme is not always better than that with proactive-sensing

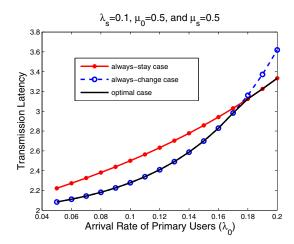


Fig. 3. Comparison of transmission latency in the always-stay and the always-change cases where  $t_s = 0$  and  $\mu_0 = 1/\mathbf{E}[X_0]$ .

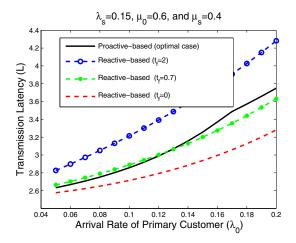


Fig. 4. Comparison of transmission latency for different spectrum handoff schemes where  $t_s = 0$  and  $\mu_0 = 1/\mathbf{E}[X_0]$ .

spectrum handoff scheme. As shown in this figure, when  $\lambda_0$  is smaller than 0.13, the proactive-sensing spectrum handoff scheme has shorter transmission latency because the selected target channel is idle with higher probability.

#### V. Conclusions

In this paper, we compare two major types of spectrum handoff schemes. One is the reactive-sensing spectrum handoff. We provide a Preemptive Resume Priority M/G/1 queueing network model to analyze in which condition that the reactive- or proactive-sensing spectrum handoff should be used dependent of sensing time. Because this model can handle the case when the interrupted secondary users need to change their operating channels, the interaction between different channels can be elaborated exactly. Furthermore, the effects of traffic patterns and target channels selection strategies on transmission latency can be also considered simultaneously.

#### References

- J. Mitola and G. Q. Maguire, "Cognitive Radio: Making Software Radios More Personal," *IEEE Personal Communications*, vol. 6, pp. 13–18, Auguest 1999.
- [2] S. Haykin, "Cognitive Radio: Brain-Empowered Wireless Communications," *IEEE Journal on Selected Areas in Communications*, vol. 23, no. 2, pp. 201–220, February 2005.
- [3] R. W. Thomas, L. A. DaSilva, and A. B. MacKenzie, "Cognitive Networks," *IEEE DySPAN*, pp. 352–360, November 2005.
- [4] I. F. Akyildiz, W. Y. Lee, M. C. Vuran, and S. Mohanty, "NeXt Generation/Dynamic Spectrum Access/Cognitive Radio Wireless Networks: A Survey," *Computer Networks Journal (Elsevier)*, vol. 50, pp. 2127–2159, September 2006.
- [5] L.-C. Wang, C.-W. Wang, Y.-C. Lu, and C.-M. Liu, "A Concurrent Transmission MAC Protocol for Enhancing Throughout and Avoiding Spectrum Sensing in Cognitive Radio," *IEEE Wireless Communications and Networking Conference*, pp. 121–126, 2007.
- [6] T. A. Weiss and F. K. Jondral, "Spectrum Pooling: An Innovative Dtrategy for the Enhancement of Spectrum Efficiency," *IEEE Communications Magazine*, vol. 42, no. 3, pp. S8–S14, Mar. 2004.
- [7] J. Gambini, O. Simeone, U. Spagnolini, Y. Bar-Ness, and Y. Kim, "Cognitive Radio with Secondary Packet-By-Packet Vertical Handover," *IEEE International Conference on Communications*, pp. 1050–1054, May 2008.
- [8] H. Kim and K. G. Shin, "Efficient Discovery of Spectrum Opportunities with MAC-Layer Sensing in Cognitive Radio Networks," *IEEE Transactions on Mobile Computing*, vol. 7, no. 5, pp. 533–545, May 2008.
- [9] W. Hu, D. Willkomm, G. Vlantis, M. Gerla, and A. Wolisz, "Dynamic Frequency Hopping Communities for Efficient IEEE 802.22 Operation," *IEEE Communications Magazine*, pp. 80– 87, May 2007.
- [10] D. Willkomm, J. Gross, and A. Wolisz, "Reliable Link Maintenance in Cognitive Radio Systems," *IEEE DySPAN*, pp. 371– 378, November 2005.
- [11] J. Tian and G. Bi, "A New Link Maintenance and Compensation Model for Cognitive UWB Radio Systems," *International Conference on ITS Telecommunications Proceedings*, pp. 254– 257, June 2006.
- [12] L.-C. Wang and C.-W. Wang, "Spectrum Handoff for Cognitive Radio Networks with Reactive Sensing," *IEEE APWCS*, Aug. 2008.
- [13] L.-C. Wang and A. Chen, "On the Performance of Spectrum Handoff for Link Maintenance in Cognitive Radio," International Symposium on Wireless Pervasive Computing, May 2008.
- [14] Chun-Ting Chou and Sai Shankar N and H. Kim and K. G. Shin, "What and How Much to Gain From Spectral Agility?" *IEEE Journal on Selected Areas in Communications*, vol. 25, no. 3, pp. 576–588, April 2007.
- [15] F. Capar, I. Martoyo, T. Weiss, and F. Jondral, "Comparison of Bandwidth Utilization for Controlled and Uncontrolled Channel Assignment in a Spectrum Pooling System," *IEEE VTC*, pp. 1069–1073, 2002.
- [16] X. Zhu, L. Shen, and T.-S. P. Yum, "Analysis of Cognitive Radio Spectrum Access with Optimal Channel Reservation," *IEEE Communications Letter*, vol. 11, no. 4, pp. 304–306, April 2007.
- [17] B. Ishibashi, N. Bouabdallah, and R. Boutaba, "QoS Performance Analysis of Cognitive Radio-based Virtual Wireless Networks," *IEEE INFOCOM*, pp. 2423–2431, 2008.
- [18] S. Tang and B. L. Mark, "Performance Analysis of a Wireless Network with Opportunistic Spectrum Sharing," *Proceedings* of *IEEE Global Telecommunications Conference*, November 2007.
- [19] —, "An Analytical Performance Model of Opportunistic Spectrum Access in a Military Environment," *IEEE Wireless Communications and Networking Conference*, April 2008.

- [20] Q. Zhao, L. Tong, A. Swami, and Y. Chen, "Decentralized Cognitive MAC for Opportunistic Spectrum Access in Ad Hoc Networks: A POMDP Framework," *IEEE Journal on Selected Areas in Communications*, vol. 25, no. 3, pp. 589–600, April 2007.
- [21] Q. Zhao, S. Geirhofer, L. Tong, and B. M. Sadler, "Opportunistic Spectrum Access via Periodic Channel Sensing," *IEEE Transactions on Signal Processing*, vol. 56, no. 2, pp. 785–796, Feb. 2008.
- [22] S. Keshavamurthy and K. Chandra, "Multiplexing Analysis for Dynamic Spectrum Access," *IEEE Military Communications Conference*, pp. 1–7, Oct. 2006.
- [23] Ping Zhu and Jinglong Li and Xufa Wang, "A New Channel Parameter For Cognitive Radio," *CrownCom*, pp. 482–486, Aug. 2007.
- [24] —, "Scheduling Model for Cognitive Radio," CrownCom, pp. 1–6, May 2008.
- [25] J. Heo, J. Shin, J. Nam, Y. Lee, J. G. Park, and H.-S. Cho, "Mathematical Analysis of Secondary User Traffic in Cognitive Radio System," *IEEE VTC*, Sep. 2008.
- [26] X. Liu and Z. Ding, "ESCAPE: A Channel Evacuation Protocol for Spectrum-Agile Networks," *IEEE DySPAN*, pp. 292– 302, April 2007.
- [27] C. Han, J. Wang, and S. Li, "A Spectrum Exchange Mechanism in Cognitive Radio Contexts," *IEEE International Symposium* on Personal, Indoor and Mobile Radio Communications, pp. 1–5, September 2006.
- [28] Q. Shi, D. Taubenheim, S. Kyperountas, P. Gorday, and N. Correal, "Link Maintenance Protocol for Cognitive Radio System with OFDM PHY," *IEEE DySPAN*, pp. 440–443, April 2007.
- [29] L.-C. Wang and C.-W. Wang, "Modeling and Analysis for Proactive-Sensing Spectrum Handoff in Cognitive Radio Networks," *submitted to ICC'09.*
- [30] —, "Modeling and Analysis for Reactive-Sensing Spectrum Handoff in Cognitive Radio Networks," *submitted to INFO-COM*'09.
- [31] B. D. Choi and G. U. Hwang, "The MAP,M/G<sub>1</sub>, G<sub>2</sub>/1 Queue with Preemptive Priority," Journal of Applied Mathematics and Stochastic Analysis, vol. 10, no. 4, pp. 407–421, 1997.
- [32] W. L. Smith, "Renewal Theory and its Ramifications," Journal of the Royal Statistical Society, vol. 20, pp. 243–302, 1958.